
MEMS 384X384 OPTICAL SWITCHING SYSTEM

OSS Model, Single Mode Fiber, Network Grade



DiCon's **Optical Switching System (OSS)** is an all-optical non-blocking cross-connect switch. This rack-mount device is designed with DiCon's proprietary 3D MEMS mirror technology and delivers industry-leading optical performance. The unit works without any position sensor or feedback loop, and the optical signals can pass through the equipment without any observable dithering artifacts. The **OSS** can switch repeatedly with great accuracy and maintain long-term connectivity with superior stability even when there is no optical signal in the fiber.

The chassis is compact, taking minimal rack space. It is also lightweight and can be picked up easily for installation. The **OSS** comes with multiple control interfaces so authorized administrators can automate network management and set user permissions in a Software Defined Network (SDN). This product can be ordered in standard simplex or duplex configurations, and customized port arrangements are available upon request. Optical power monitors and attenuators can be added to each path as options.

Key Features

- Market Leading Performance with Recognized Reliability
- · Low Loss with High Stability & No Dithering Artifacts
- Compact, Lightweight, Easy to Transport
- Switches Fast & Consumes Low Power
- · Operates Bi-Directionally & Works with Dark Fibers
- · Supports Software Defined Networks

Applications

- · Optical Network Management
- · Quantum Communications
- · Data Center Interconnect
- · Al (Artificial Intelligence) Networks
- · LLM (Large Language Models) Machine Training
- · Cyber Security & Monitoring
- · Network Test Automation

DiCon®

ORDERING INFORMATION

		oss - N 9
	Grade	
	N	Network
	Configurati	on
	S384x384	Simplex 384x384
	SMxN	Simplex (M, N≤384)
	D384	Duplex 384 Ports
	D#	Duplex (#≤384)
	Function	
Γ	S	Matrix Switch Only
	SA	VOA Only
×	MS	M Side Power Monitor
ple	MSA	M Side Power Monitor & VOA
Simplex	SN	N Side Power Monitor
1	SAN	N Side Power Monitor & VOA
	MSN	Both Sides Power Monitor
F	MSAN D	Both Sides Power Monitor & VOA
×	Ξ.	Matrix Switch Only VOA Only
Duplex	DA DP	Power Monitor (B Ports / Outputs)
Da	DAP	Power Monitor & VOA (B Ports /
_ _	DAI	Outputs)
_	Fiber Type	Calputo
	9	9/125 μm SMF
		options available upon request
	Test Wave	length
	0	1310 nm
	С	1550 nm
	L	1590 nm
	*Use "/" to a	dd multiple wavelengths. E.g., O/C or O/C/L
	Chassis He	
	4U	4U
	6U	6U
	8U	8U
	*Contact Sa	les for assistance
	Power	
	A1	AC 100-240V Single
	D1	DC -48V Single
	A2 D2	AC 100-240V Redundant DC -48V Redundant
	Connector	
	LC	LC/UPC
	LC/APC	LC/APC
	RLC	LC/UPC on Removable Panel
	RLC/APC	LC/APC on Removable Panel
	HLC	High Density LC UPC
	HLC/APC	High Density LC APC
	M8	MTP/MPO-8 APC
	M12	MTP/MPO-12 APC
		ector types available upon request
	Connector	Location
	F	Front
	R	Rear

MEMS 384X384 OPTICAL SWITCHING SYSTEM

OSS Model, Single Mode Fiber, Network Grade

OPTICAL SPECIFICATIONS¹

Operating Wavelength	1260 to 1675 nm
Insertion Loss ²	< 2.1 dB
Insertion Loss (with 1 OPM) ²	< 2.4 dB
Insertion Loss (with 2 OPM) ²	< 2.7 dB
Loss Repeatability ³	+/- 0.03 dB
Connection Stability ^{4,5}	+/- 0.03 dB
PDL ⁵	< 0.1 dB
PDL with OPM ⁵	< 0.3 dB
WDL ^{5,6}	< 0.3 dB
Crosstalk ⁵	< -60 dB
Data Latency ⁵	< 15 ns
Back Reflection	< -50 dB
Optical Transition Time ^{5,7}	< 25 ms
Switch Lifetime	> 1 Billion Cycles
Input Power Range	Dark to +27 dBm
OPM Dynamic Range	-50 to +22 dBm
OPM Relative Accuracy	+/-0.2 dB @ > -30dBm +/-0.5 dB @ > -50dBm

- 1. Measured separately for each Test Wavelength
- 2. Measured with 3-jumper method or equivalent. See TIA/EIA 526-7.
- 3. Over 100 cycles
- 4. 1 Hz sampling rate for 15 min
- 5. Met by design, not measured
- 6. Test Wavelength +-20nm
- 7. Optical transition time for all ports switching concurrently, not including command processing overhead

ELECTRICAL SPECIFICATIONS

Power Consumption ⁸	< 70 W Steady State < 100 W at Startup
Power Supply Options	Redundant Power Supply, 100-240 VAC or -48 VDC
Network Interface Card	RJ45 Dual Redundant Gigabit Ethernet
SDN & Automation Interfaces	RESTAPI, NETCONF, SNMPv3, TL1, Web GUI, RS232

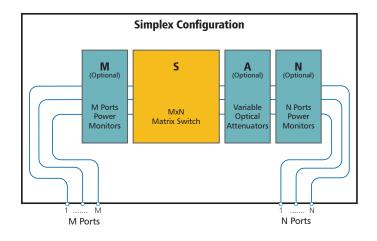
^{8.} Power is measured with 2 OPM

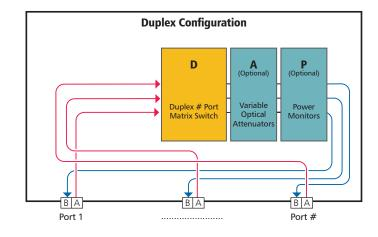
ENVIRONMENTAL SPECIFICATIONS

Operating Temperature	0 to 50°C, < 85% RH
Storage Temperature	-40 to 70°C, < 40% RH

MECHANICAL SPECIFICATIONS

19" Chassis Depth	559 mm (22")
19" Chassis Height	4U (with HD LC)





DiCon Fiberoptics, Inc. — www.diconfiberoptics.com